



PONSSE BISON ACTIVE FRAME

NEXT GENERATION PRODUCTIVITY

Unbeatable powerhouse for long transport distances

Speed and efficiency – first-rate productivity! The next generation PONSSE Bison Active Frame forwarder is here. Unprecedented in the field, the CVT power transmission and Active Frame cabin suspension system raise productivity to an entirely new level, especially when transporting long distances.

The modern engine, powerful loader and robust powertrain makes the Bison Active Frame an unbeatable powerhouse for timber transport.



PONSSE BISON ACTIVE FRAME

# LONG-DISTANCE SPRINTER

Experience the higher tractive force and stepless power transmission of the CVT drive.

The new PONSSE Bison Active Frame demonstrates its superiority especially over long transport distances. With the new CVT power transmission matching the driving speed and engine load to the situation, high productivity can be achieved at low fuel consumption.

Experience higher torque and stepless power transmission of the CVT drive – no more stops for switching between high and low gear operation. The new

type of power transmission reduces fuel consumption. A truly unique powerhouse was created by combining these advantages with the modern high-torque Mercedes-Benz engines.

The load bearing capacity of the Bison Active Frame is 16 tonnes. The large load space combined with the powerful and easy-to-use loader ensure efficient load handling at all work sites.

P1200

LOAD-BEARING CAPACITY

16

**TONNES** 





### **PONSSE SEAT**

UNPARALLELED COMFORT

PONSSE

### **DURABLE AND STABLE BASE.**

A strong base provides the seat with superior reliability and stability. Thanks to the suspension specifically designed for forest machines, the PONSSE Seat decreases effectively swinging and impacts towards the operator.

#### EASY ACCESS

### TO SEAT CONTROLS AND BASE.

All adjustment controls are conveniently located at the front of the seat cushion. The removable cushion gives easy access to the seat base for maintenance.

## DURABLE AND EASILY MAINTAINABLE FABRIC.

Seat fabric is especially durable and the dirt repellent surface makes cleaning effortless.

#### COMFORT ABOVE ALL ELSE.

The breathable fabric and ergonomic seat support guarantees improved work comfort.

### CABIN

# THE BEST OFFICE VIEW IN THE BUSINESS

First-rate ergonomics and large windows – just step on the gas and watch the landscapes fly by

The PONSSE Bison Active Frame cabin is your vantage point to the latest in forest machine technology. It is a work environment for professionals who value comfort, safety and ergonomics.

The control devices are the best you will find in forest machines in terms of their ergonomics. The large cabin, expansive windows and thin window pillars ensure excellent visibility in all directions.

On request, the cabin can also be equipped with the best forest machine seat in the world, PONSSE Seat. Together with the Active Frame cabin suspension system, it makes the cabin an extremely comfortable working environment.



**CVT - CONTINUOUSLY VARIABLE TRANSMISSION** 

# DRIVE AT ANY SPEED WITHOUT STOPPING


For demanding terrain and challenging conditions – CVT technology provides higher tractive force.

You can now switch to any speed without having to stop – naturally depending on the driving situation.

The new kind of power transmission featured in PONSSE Bison Active Frame is based on CVT technology, which changes gear ratio steplessly. This means that the traditional switching between the slow and fast gear is no longer necessary.

In a machine with CVT transmission, the traditional hydrostatic power transmission can be replaced with a separate CVT gear system. This enables lower fuel consumption and higher torque.

The benefits of high torque are revealed especially when driving up steep hills or in soft terrain or deep snow.



MERCEDES-BENZ STAGE V

CLEANER AND MORE EFFICIENT

Explosive power and increased torque.


Lower emission level and fuel consumption.

The new Mercedes-Benz STAGE V emission engines are efficient and economical. The torque has been increased, and maximum torque can be reached at lower engine speeds.

The Mercedes-Benz STAGE V emission engines are modern, low-emission engines with significantly lower particulate matter (PM) and nitrogen oxide (NOx) emissions compared to engines of the previous emission levels (STAGE III and IV).

In addition to particulate matter, the STAGE V engines also now control particulate volume with a particulate filter (DPF).

Outside Europe a Tier 4F or Stage III level Mercedes-Benz engines are used depending on market specific emission requirements.



### **EXTREME COMFORT AT HIGH SPEEDS**

# TOP PRODUCTIVITY HOUR AFTER HOUR

Unparalleled comfort and first-rate control.

Active Frame helps the driver keep alert and productive.

PONSSE Bison Active Frame features robust frame structures. Easy maintenance has been taken into account in the positioning of the components and maintenance targets. In addition to this, the machine's extremely long maintenance intervals increase effective operating hours and reduce maintenance costs.

Even at increased speeds, excellent driver comfort and machine handling are maintained. Ponsse's proprietary Active

Frame cabin suspension system ensures that lateral swings affecting the driver are eliminated in an efficient and unnoticeable manner.

The structurally simple yet effective system ensures an exceptionally comfortable ride. The driver's body is subjected to significantly less stress than ever before. The Active Frame system helps the driver keep alert and productive for hours on end, even at high speeds.





**PONSSE MANAGER** 

REAL-TIME MANAGEMENT

PONSSE Manager connects forest machines to an information network.

PONSSE Manager, the modern digitalisation platform for forest machines, enables comprehensive services now and in the future. The easy-to-use tool offers assistance in harvesting equipment maintenance and work planning, along with providing access to extensive reporting functions.

PONSSE Manager provides comprehensive real-time information on equipment performance and work site status. The solution can be easily used via a smartphone, tablet or computer.



## PONSSE BOOST/SAVE

# INCREASED EFFICIENCY AND ECONOMY

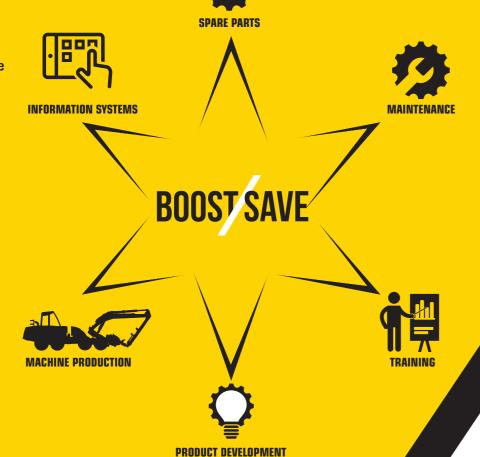
Our aim is to manufacture the most productive and economical forest machines on the market. We call this the PONSSE Boost/Save operating model.

Maximum productivity, lower fuel consumption and lower environmental load - we ensure these benefits through our products, information systems, training and correct maintenance.

PONSSE is committed to long-term development and strives to continuously improve the efficiency of all products and services.

PONSSE has incorporated a great deal of new technology in its new forest equipment from base machines to control systems. A tool for the real-time management of forest machine companies' operations, PONSSE Manager is an example of a new product in the control systems segment. In base machines, updates have been made to hydraulic systems, for example, by reducing the flow of hydraulic oil and system losses by technical means.

The working environment of forest machine drivers has been improved by launching PONSSE Seat, which is manufactured exclusively for PONSSE forest machines. These new products have further improved the productivity and economy of PONSSE forest machines.



## PONSSE BISON ACTIVE FRAME

(EU and NA:1 200 Nm, other countries: 1 100 Nm)

DIMENSIONS	
Length:	10 130 - 10 390 mm (399-409 in)
	+ glide bunk 700 mm (27.5 in)
Width:	2 950 – 3 090 mm (116 -122 in)
Transport height (max):	3 900 mm (153.5 in)
Unladen weight:	22 000 kg (48,500 lbs)
Typical weight:	22 600 kg (49,824 lbs)
Ground clearance:	680 mm (27 in)
ENGINE	
Model:	Mercedes-Benz OM936 LA (EU and NA)
	or Mercedes-Benz OM906 LA (other countries)
	EU and NA: 210 kW (286 hp)
	Other countries: 205 kW (275 hp)

1 200–1 600 rpm

210 kN (47,210 lbf)

215 I (56.8 gal US)

Torque:

Tractive force:

Fuel tank volume:

26,5"
PONSSE Opti Control
2 x 80 cm <sup>3</sup>
115 I (30 gal US)
Several different grapple alternatives
PONSSE K90+ / K100+

K90+: 140 kNm (103.259 lb-ft)

K100+: 160 kNm (118.009 lb-ft)

K90+ S / M: 7.8/10 m (26/33 ft)

K100+ S / M: 7.8/9.5 m (26/31 ft)

	U1055-
	VLA:
	Load s
es	

LOAD SPACE	
Capacity:	16 000 kg (35,274 lbs)
Load space	
cross-sectional area:	4,5 - 5,5 m² (48–59 sq ft)
VLA:	4,5 - 6,0 m² (48–65 sq ft)
Load space length:	4 540 - 5 450 mm (179-214 in)
	+ glide bunk 700 mm (27,5 in)



Lifting moment:

www.ponsse.com

Tel. +44 1461 207 510

Fax +44 1461 207 511

PONSSE

A logger's best friend www.ponsse.com

PONSSE Bison Active Frame 1/21 ENG. Copyright © 2021 Ponsse Plc. PONSSE is a registered trademark of Ponsse Plc and other product names are trademarks of Ponsse Plc.